



**BUSINESS AND MANAGEMENT 2023** 

May 11-12, 2023, Vilnius, Lithuania

ISSN 2029-4441 / eISSN 2029-929X ISBN 978-609-476-333-5 / eISBN 978-609-476-334-2 Article Number: bm.2023.1037 https://doi.org/10.3846/bm.2023.1037

NEW PERSPECTIVES ON MANAGEMENT AND RESILIENCE OF BUSINESS ORGANISATIONS

http://vilniustech.lt/bm

## A REVIEW ON MARKETING ACTIVITIES EFFECTIVENESS EVALUATION METRICS

Ilona SKAČKAUSKIENĖ <sup>1</sup>, Julija NEKROŠIENĖ <sup>2</sup>, Marek SZARUCKI <sup>3</sup>

<sup>1, 2</sup>Department of Management, Faculty of Business Management, Vilnius Gediminas Technical University, Saulėtekio al. 11, Vilnius, Lithuania <sup>3</sup>Strategic Analysis Department, Cracow University of Economics, Krakow, Poland

Received 15 March 2023; accepted 09 May 2023

**Abstract.** Marketing effectiveness evaluation is crucial for creating a marketing strategy that delivers a competitive advantage; however, it is a challenging process for organisations. A comprehensive literature review on various metrics used to evaluate the effectiveness of marketing activities is presented in this study. The research discusses the importance of evaluating marketing effectiveness in the current business environment. Different metrics used to evaluate marketing activities' effectiveness, such as return on marketing investment, customer satisfaction, market share analysis and other significant metrics are explored. By applying the alignment of each metric to specific marketing activities, the classification of the compelling marketing metrics is presented. The discussion on the selection of relevant evaluation techniques is based on relation to business goals and objectives, shaping its marketing strategies and impact on budget al.ocation. Theoretical investigations in the research field propose that emphasising the significance of regularly evaluating the success of marketing efforts, employing appropriate effectiveness evaluation metrics, helps to make informed decisions and enhance future marketing activities.

Keywords: marketing effectiveness, marketing activities, marketing metrics, marketing evaluation, theoretical research.

JEL Classification: M31, M30.

### Introduction

The current business environment is characterised by rapid changes in technology, customer preferences, and market competition (Li & Meng, 2022). In such a dynamic environment, organisations need constantly evaluate the effectiveness of marketing activities to stay competitive and meet the changing needs of customers (Chun et al., 2020). Marketing activities are essential for any organization to create brand awareness, generate revenue, and maintain customer loyalty (Camilleri, 2017; Porto et al., 2017; Fetais et al., 2022). However, evaluating the effectiveness of marketing activities is challenging for marketers because of its complexity and many influencing factors involved (Gao et al., 2022).

The evaluation of marketing effectiveness provides organisations with several benefits that are crucial for success in the current business environment (Jamil et al., 2022). Furthermore, it directly influences the decisionmaking process of future orientation to marketing activities selection (Melović et al., 2021). The pressure to deliver effective results from marketing activities grew up the interest in marketing effectiveness evaluation metrics (Hacioglu & Gök, 2013). Those metrics rang from more general, such as return on marketing investment to more activity-specific, such as engagement rates and social media reach (Camilleri, 2017).

Accordingly, to Porto et al. (2017), the evaluation of marketing effectiveness helps organisations to identify the most effective marketing activities for achieving marketing objectives. By measuring impact, using such metrics as sales, market share, customer loyalty, organisations can improve and adjust their marketing mix accordingly (Fetais et al., 2022). This allows organisations to optimise marketing activities and allocate resources more effectively (Hagen et al., 2022). Adding the insights from Khomenko et al. (2021), as the current business environment is characterised by intense competition, and organisations need to be constantly innovative and differentiate themselves from competitors to stay relevant. This helps to identify new opportunities for innovation

\* Corresponding author. E-mail: ilona.skackauskiene@vilniustech.lt

<sup>© 2023</sup> The Authors. Published by Vilnius Gediminas Technical University. This is an open-access article distributed under the terms of the Creative Commons Attribution License (CC-BY 4.0), which permits unrestricted use, distribution, and reproduction in any medium, provided the original author and source are credited.

and differentiate from competitors (Korneyev et al., 2022). Long-term success is impacted by customer satisfaction and loyalty, and evaluation of those factors helps organisations adapt to change and succeed over long periods of time (Oberg, 2020).

However, the existing literature lacks a comprehensive classification of evaluation metrics for specific marketing activities. This study aims to address this gap by reviewing the literature on marketing effectiveness evaluation and aligning the relevant metrics to specific marketing activities. For this purpose, for various marketing activities, such as digital marketing, social media marketing, email marketing, video marketing and others, a set of evaluation metrics based on the suitability for each activity is proposed. Overall, this study provides a valuable contribution to the academic literature in the field of marketing effectiveness evaluation metrics, by presenting a comprehensive review of marketing metrics for effectiveness evaluation of marketing activities. This classification can assist marketers in selecting appropriate metrics to evaluate the effectiveness of the marketing initiatives.

*The research aims* to provide the classification framework for selecting the appropriate metrics to evaluate marketing activities' effectiveness.

The article is organised as follows: firstly, the theoretical discussion on the importance of evaluating marketing effectiveness is performed; secondly, the research methodology is designed, and the most significant articles are selected for analysis of marketing effectiveness evaluation metrics; third, the classification of marketing effectiveness evaluation metrics for particular marketing activities groups is proposed, and finally, conclusions are drawn.

# 1. The literature review: importance of evaluating marketing effectiveness

Marketing effectiveness refers to the extent to which marketing activities contribute to the achievement of the organisation's objectives (Andrews et al., 2014). Similarly, marketing effectiveness presented by Castañeda et al. (2020) is the measure of commercial impact of a marketing initiative or campaign in achieving the organisation's objectives, such as increased sales or market share, improved brand awareness or customer intention. In comparison, Aggarwal and Mittal (2022) define marketing effectiveness as the extent to which marketing objectives are achieved and because of a result of marketing tactics, either by increasing sales, profits, or market share, or by building brand equity and customer loyalty. Complementary to Ibrahim and Aljarah (2018), marketing effectiveness is the extent to which marketing goals are achieved, including customer equity, increasing sales and enhancing brand image. Meanwhile, Karlíček at al. (2014) defines marketing effectiveness as the measurements of achievements of marketing objectives and highlights to main area, such as customer satisfaction and profitability increase. Based on the definitions of marketing effectiveness it is generally viewed as the ability of marketing activities to achieve organisation's marketing objectives, such as increase sales, market share, brand awareness, and customer loyalty. The specific measures of marketing effectiveness may vary depending on the marketing objectives and industry as conclude the Koob (2021).

In addition to discussion on marketing effectiveness mentioned earlier, other scientists have also presented views on this topic. According to Park and Namkung (2022), marketing effectiveness is the extent to which marketing efforts lead to better company performance, customer satisfaction, and brand equity. Authors argue that a comprehensive understanding of marketing effectiveness requires a focus of both short-term and longterm outcomes. This definition is in line with the views of Andrews et al. (2014), Aggarwal and Mittal (2022), and Ibrahim and Aljarah (2018) who emphasise the importance of achieving marketing objectives, including increasing sales, market share, customer equity, and brand image.

In the other hand, Yang et al. (2022) and Jamil et al. (2022) offer a different perspective on marketing effectiveness. Authors argue that effectiveness should not be solely based on achieving company objectives but also on creating value for customers. They define marketing effectiveness as the extent to which marketing activities create customer value and enhance customer relationships, leading to customer loyalty and advocacy. This view is supported by Fetais et al. (2022), Ibrahim (2021) and Malarvizhi et al. (2022) who state that marketing effectiveness should be measured based on the commercial impact of marketing activities on customer behaviour, rather than just on achieving company objectives.

To continue Hagen et al. (2022) define marketing effectiveness as the ability of an organization to create customer value thorough the use of its marketing resources. Similarly, Hacioglu and Gök (2013), define marketing effectiveness as the extent to which marketing efforts enhance satisfaction and loyalty, and contribute to the achievement of organisational goals. In contrast, Chun et al. (2020) argue that marketing effectiveness should be measured by its impact on financial performance, such as increases in sales, profit, and market share. They contend that the ultimate goal of marketing is to generate financial returns for the organization, and that measuring the marketing effectiveness in terms of customer value or satisfaction may not be sufficient.

Contributing to Martensen and Mouritsen (2017) studies, as in the current business environment, organisations are under pressure to demonstrate the results from performed marketing activities to senior management and shareholders, and need to show the ability of marketing deliver the intended value to the customer and create sustainable competitive advantage for the organisation. Evaluations of marketing effectiveness can help to demonstrate the financial impact from marketing activities and plan more carefully marketing budgets (Chun et al., 2020; Hagen et al., 2022; Porto et al., 2017).

In the light of the diverse perspectives on marketing effectiveness, it is essential to identify the commonalities and differences among the various definitions. To facilitate a better understanding of marketing effectiveness and its role in marketing strategy, the summary of the definitions provided by various authors is presented in Table 1.

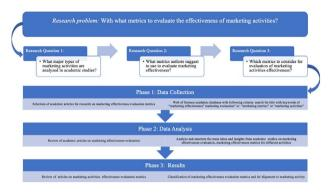
The topic of marketing effectiveness evaluation is widely discussed by different researchers. Overall, the definitions of marketing effectiveness vary depending on perspective of authors. By examining these definitions collectively, it is possible to gain a more comprehensive understanding of marketing effectiveness and its implications for marketing practitioners. Some authors emphasise the importance of customer value and satisfaction, while others focus on financial outcomes such as sales and profits. However, the comprehensive classification of marketing effectiveness evaluation methods and metrics, and its' alignment to specific marketing activities is missing in academic literature. In order to achieve the research aim and main tasks, the following research methodology has been designed.

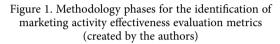
Table 1. Approaches to marketing effectiveness (created by the authors)

	r
Author(s)	Definition of Marketing Effectiveness
Andrews et al. (2014); Hacioglu and Gök (2013)	The extent to which marketing activities contribute to the achievement of the organisation's objectives
Castañeda et al. (2020); Aggarwal and Mittal (2022); Ibrahim and Aljarah (2018); Karlíček et al. (2014)	The extent to which marketing objectives are achieved, such as increased sales or market share, improved brand awareness, or customer intention
Fetais et al. (2022); Ibrahim (2021); Malarvizhi et al. (2022)	The measurement of marketing effectiveness based on the commercial impact of marketing activities on customer behaviour, rather than just on achieving company objectives
Hagen et al. (2022)	The ability of an organization to create customer value through the use of its marketing resources
Koob (2021); Park and Namkung (2022); Chun et al. (2020)	The extent to which marketing efforts lead to better company performance, customer satisfaction, and brand equity, including financial performance such as sales, profit, and market share
Yang et al. (2022); Jamil et al. (2022)	The extent to which marketing activities create customer value and enhance customer relationships, leading to customer loyalty and advocacy

## 2. Research methodology

To solve the research problem on identification of metrics for marketing activities effectiveness evaluation, the following research methodology has been designed (Figure 1).





There have been raised three complimentary questions for identification of the marketing metrics for evaluation of effectiveness of different marketing activities. Firstly, the range of different marketing activities have to be analysed, then effectiveness metrics have to be identified, and finally the alignment of specific marketing effectiveness metrics for specific activities have to be made. The search parameters, selection of the article and search results are delivered in Figure 2.




Figure 2. Parameters for search at Web of Science Clarivate Analytics database (created by authors)

The search process is limited to the articles published between 2013 and 2023 years period. It takes into scope scientific publications from Web of Science database. The search process started with identification of search parameters for Web of Science Clarivate Database and the keywords and other search criteria, are presented in Figure 2.

The existing literature review was giving an opportunity to analyze marketing effectiveness, marketing activities, marketing evaluation and marketing metrics related topics. However, most studies focus marketing effectiveness for specific industries, or present analysis from perspectives of marketing management, or subsequently discuss the effect from particular marketing initiative. However, the wide range of metrics for evaluation of effectiveness for particular marketing activities are not found. Analysis of selected the most significant academic articles was accomplished and helped to answer the research questions, formulate conclusions for this study.

## 3. Research results

## 3.1. Review on types of marketing activities

# Research question 1: What major types of marketing activities are analysed in academic studies?

When examining the variety of marketing activities, it is crucial to review different types and their application across different business sectors (Hagen et al., 2022; Niemand et al., 2020; Ibrahim, 2021). The selection of suitable tools for marketing activities for different marketing campaigns, relies on the goals and tasks set by the businesses, available budget and resources, and finally, the expected outcomes (Niemand et al., 2020; Porto et al., 2017; Rauhut & Rauhut Kompaniets, 2020).

Companies have a plethora of marketing activities at their disposal, applicable to both traditional and digital marketing strategies (Castañeda et al., 2020; Gao et al., 2022; Sundermann & Munnukka, 2022; Tanasiichuk et al., 2022). Digitalisation has significantly transformed marketing as a whole, prompting debates among authors regarding the optimal activities to choose discussion between authors what activities to choose (Özturan & Grinstein, 2022; Rusnak, 2021; Sundermann & Munnukka, 2022), whether digital marketing will surpass traditional marketing activities, and the most suitable strategy for particular business (Sohaib et al., 2022; Yousefian et al., 2021). Although the evolution of the internet and technology has substantially impacted traditional marketing

Marketing Activity Type	Activities/Tools	Function	Traditional/ Digital/ Hybrid	Author(s)
Digital Marketing	Web, event, advertising, campaigns	Build and increase branding, visibility, engagement, promotion	Digital	Kisiołek et al., 2020; Korneyev et al., 2023; Malarvizhi et al., 2022; Martensen and Mouritsen, 2017; Porto et al. 2017; Rusnak, 2021; Shpak et al., 2020; Tanasiichuk et al., 2022
Search Engine (SEO) Marketing	Google, organic search, paid search, SEO	Increase the visibility, interest in product/service	Digital	Kisiołek et al., 2020; Korneyev et al., 2023; Tanasiichuk et al., 2022
Social Media Marketing/ Content marketing	Social Media channels – Facebook, Instagram, Twitter, Written text, video content	Stimulate to buy, inform about promotions	Digital	Aggarwal and Mittal, 2022; Awad et al., 2022; Ibrahim et al., 2021; Khan et al., 2019; Korneyev et al., 2023; Malarvizhi et al., 2022; Park and Namkung, 2022; Ruangkanjanases et al., 2022; Shang et al., 2022; Sohaib et al., 2022; Tanasiichuk et al., 2022
Email Marketing	Newsletters, informative emails	Increase customer loyalty, information about promotions	Digital	Ibrahim, 2021; Malarvizhi et al., 2022; Tanasiichuk et al., 2022
Print	Journals, newspapers, flyers, other print materials	Information about product, service, activity, company	Traditional	Aggarwal and Mittal, 2022; Awad et al., 2022; Khomenko et al., 2021
Outdoor	Stands, signs, outdoors furniture, advertising at public transport	Information about product, service, activity, company	Traditional	Hagen et al. 2022; Khomenko, 2021; Korneyev et al., 2023; Özturan and Grinstein, 2022; Palamarchuk, 2021
Mobile Marketing	Communication apps, e-commerce apps, events apps and etc.	Reach audience, build relationship, encourage to buy	Digital	Jamil et al., 2022; Oberg, 2020; Tanasiichuk et al., 2022
E-commerce	Website	Trade, commerce	Digital	Ibrahim and Aljarah, 2018; Moslehpour et al., 2021; Özturan and Grinstein, 2022; Pham, 2022; Szymański, 2021
Video/Visual/ Broadcast/TV	Youtube, Video, SM channels	Sales promotion, brand awareness	Digital	Fetais et al., 2022; Fürst et al., 2023; Malarvizhi et al. 2022; Tanasiichuk et al., 2022
Events	Events, conferences, product presentations	Inform, interact, encourage	Traditional/Hybrid	Ginevičius et al., 2013; Khomenko, 2021; Korneyev et al., 2023;

 Table 2. Types and functions of marketing activities (created by authors)

activities, they remain popular (Sohaib et al., 2022; Tanasiichuk et al., 2022; Yousefian et al., 2021). Common traditional marketing activities include print (magazines, newspapers, etc.) (Hacioglu & Gök, 2013; Martensen & Mouritsen, 2017; Melović et al., 2021), outdoor (billboards, advertising on public transport, posters, etc.) (Özturan & Grinstein, 2022; Palamarchuk, 2021; Rauhut & Rauhut Kompaniets, 2020), broadcasting (TV, Radio, etc.) (Hacioglu & Gök, 2013; Malarvizhi et al., 2022; Martensen & Mouritsen, 2017), direct mail (catalogues, mails, etc.) (Hacioglu & Gök, 2013). Evaluating customer reactions to traditional marketing activities, such as print, video, outdoor, proves difficult, leading to the prevailing optinion that traditional marketing activities are less effective then their digital counterparts (Camilleri, 2017; De Vries, 2019; Fetais et al., 2022).

As contemporary consumers predominantly engage via various devices (Jamil et al., 2022; Khan et al., 2019), companies strive to reach them with diverse offerings, proposing engaging content, and targeted purposive advertising (Camilleri, 2017; Andrews et al., 2014; Hacioglu & Gök, 2013; Ibrahim, 2021), as well captivating online events and other marketing activities. The most common digital marketing activities include search engine marketing (Kisiołek et al., 2020; Li & Meng, 2022; Martensen & Mouritsen, 2017), mobile marketing (Hofacker et al., 2016; Jamil et al., 2022; Khan et al., 2019; Li & Meng, 2022), video marketing (Khan et al., 2019; Malarvizhi et al., 2022; Martensen & Mouritsen, 2016), content marketing (Lorente Páramo et al., 2021), email marketing (Milichovský & Šimberová, 2015; Niemand et al., 2020), social media marketing (Khan et al., 2019; Malarvizhi et al., 2022), e-commerce (Porto et al., 2017; Sohaib et al., 2022; Szymański, 2021), and other activities.

Digital marketing offers numerous benefits, as advanced technologies enable precise analytics, result tracking, campaign flow adjustments, competitor behaviour monitoring, and to international audiences, among other advantages (Martensen & Mouritsen, 2016). The impact of digitalisation on marketing activities is significant, leading to increased sales, expanded sales channels, enhanced company, product, and service, promotion, reduced sales cycle time, and location and time-independent purchasing (Milichovský & Šimberová, 2015). Table 2 provides an overview of the types and functions of various marketing activities, categorising them as traditional, digital, or hybrid. The major defined groups of marketing activities are following: Digital Marketing; Search Engine (SEO) Marketing; Social Media Marketing; Email Marketing; Print and Outdoor; Mobile Marketing; Content Marketing; E-Commerce; Video, Broadcast Marketing; Events.

As the landscape of marketing activities evolves, it's increasingly important to determine the most relevant metrics for measuring the effectiveness of marketing activities. In the following part of the study the examination of variety of marketing effectiveness metrics proposed by different authors is being analysed.

#### 3.2. Marketing effectiveness metrics

## Research question 2: What metrics do authors suggest using to evaluate marketing effectiveness?

Before evaluating of marketing effectiveness, it is crucial to identify suitable and necessary metrics for tracking the impact on different audiences and core target markets (Andrews et al., 2014; Hofacker et al., 2016). Karlíček et al. (2014) emphasizes that the identification and prioritisation of primary gaps in the information collected is critical to appropriate evaluation of marketing activities. Koob (2021) and De Vries (2019) stress the importance of evaluating the success of marketing strategies against competitors and the organization competitive position. Identifying customer needs and expectations is also vital to meeting high market and customer demands (Niemand et al., 2020). Subsequently, Oberg (2020) proposed that right planning steps that organization should invest in to attain marketing objectives are crucial, and Tongdhamachart and Niyomsilpa (2022) asserts that the identification of reasonable marketing budget and understanding the quantification of the leverage from investing to diverse marketing activities is vital for marketing effectiveness evaluation. These aspects argued by different authors help analyze the impact of marketing on organization's business goals.

Different marketing activities require different evaluation methods and metrics, and the selection of the appropriate methods and metrics is crucial for accurate evaluation of marketing impact (Milichovský & Šimberová, 2015; Taylor et al., 2020). As presented in Table 3 marketing effectiveness evaluation methods and metrics can be grouped by evaluation area. The evaluation of marketing effectiveness involves measuring the impact of marketing activities with different evaluation metrics, such as market share (Andrews et al., 2014; Lu et al., 2022; Milichovský & Šimberová, 2015; Niemand et al., 2020), financial (Chun et al., 2020; De Vries 2019; Li et al., 2022; Ma et al., 2010;), customer (Ginevičius et al., 2013), performance (Karlíček et al., 2014; Fürst et al., 2023), risk (Li et al., 2017), sales and distribution, pricing strategy, promotion and advertising (Koob, 2021; Castañeda, 2020; Lorente Páramo et al., 2021), control related metrics (Hofacker et al., 2016). The following table summarises the evaluation areas, methods and metrics suggested by different authors for measuring marketig effectiveness.

The evaluation of marketing effectiveness allows organisations to understand the return on investment of the marketing activities, influenced by different areas, identify the strengths and weaknesses of marketing strategies, and make informed decisions for future initiatives. The following discussion brings overview of the main marketing effectiveness evaluation metrics and how different marketing activities can be evaluated by those.

Evaluation area	Method and metrics	Authors
Market metrics	Total number of customers; Customer satisfaction; Perceived quality; Loyalty; Market share; Measure of competitiveness; Awareness of goals (vision); appetite for learning; number of initiatives in process. Market share; Advertising rate; Losses towards competitors.	Andrews et al., 2014; Dang et al., 2022; Dekimpe and Hassens, 1999; Lu et al., 2022; Milichovsky and Simberova, 2015; Niemand et al., 2020
Financial metrics	Profit; Turnover; Marketing expenses; Return on Investment (ROI), Return on Marketing Investment (ROMI), Economic Value Added (EVA); Total revenues, structure of corporate costs, rentability; financial indicators, Rentability on marketing investments (ROS)	Chen et al., 2021; De Vries, 2019; Li et al., 2022; Ma et al., 2010; Milichovsky and Simberova, 2015
Customer metrics	Customer lifetime value; Customer retention; Share of wallet; Customer satisfaction; Number of visitors, Loyalty; Acquisition costs	Azabagaoglu et al., 2006; Ginevičius, 2007; Milichovsky and Simberova, 2015
Performance metrics	Visits to managers; Customer satisfaction ratings; Net operating margins.	Dekimpe and Hassens, 1995; Karlicek et al., 2014;
Risk metrics	Net profit before tax; Return on capital employed; Profitability per customer.	Gani, 2018; Kovac, 2020; Li et al., 2017; Milichovsky and Simberova, 2015
Sales and Distribution metrics	sales organisation, distribution network, logistics	Ginevičius, 2007; Gordon et al., 2006
Pricing Strategy metrics	price sensitivity, price optimisation	Casais and Proenca, 2022; Kurahashi, 2018; Licsandru and Cui, 2018
Promotion metircs	discounts, rebates, customer benefits	John et al., 2017; Koob, 2021; Mithas et al., 2006
Advertising metrics	advertising efficiency, reach, advertising impressions, marketing campaign evaluation	Castaneda, 2022; Ghose 2019; Lorente-Paramo et al., 2021; Molina et al., 2020
Controllable metrics	Price; Product; Place; Promotion	Ginevičius, 2007; Hofacker et al. 2016; McDuff et al., 2015; Milichovsky and Simberova, 2015
Uncontrollable metrics	Legal environment; Economic environment; Demand fluctuation.	Chaikovska et al., 2022; Kayesh and Islam, 2022; Milichovsky and Simberova, 2015

#### Table 3. Summary of marketing effectiveness metrics groups (created by authors)

## 3.3. Marketing effectiveness evaluation metrics for different marketing activities

## Research question 3: Which metrics to consider for evaluation of marketing activities effectiveness?

This part of the research presents the most important metrics, identified in academic studies for the major marketing activities groups. Marketing effectiveness evaluation metrics summary by different marketing activities is presented in Table 3.

For *digital marketing* activities authors recommend evaluating the activities using:

- Traffic and Engagement Metrics: This group includes metrics that measure website traffic, engagement, and user behavior. It includes metrics like web traffic sources, page views, returning visitors, clickthrough rate, bounce rate, and sessions by device type. These metrics are important for evaluating the effectiveness of digital marketing in driving website traffic, engagement, and user behavior (Castañeda et al., 2020; Gao et al., 2022; Ginevičius et al., 2013; Hagen et al., 2022; Malarvizhi et al., 2022);
- Conversion Metrics: This group includes metrics that measure the conversion rate and effectiveness of digital marketing campaigns in generating leads, sales, and other desired actions. It includes metrics like leads, cost per lead, conversion rate, goal completion rate, purchase funnel, online conversions metric, average lead score, and cost per action. These metrics are important for evaluating the effectiveness of digital marketing in generating conversions and driving business growth (Melović et al., 2021; Milichovský & Šimberová, 2015; Niemand et al., 2020; Oberg, 2020).
- Financial Metrics: This group includes metrics that measure the financial impact and ROI of digital marketing campaigns. It includes metrics like customer acquisition cost, customer lifetime value, return on marketing investment (ROMI), incremental sales, marketing originated customers, and customer share by category. These metrics are important for evaluating the financial performance of digital marketing and its contribution to the overall

business success (Sundermann & Munnukka, 2022; Tanasiichuk et al., 2022; Taylor et al., 2020; Tongdhamachart & Niyomsilpa, 2022; Ziółkowska, 2021). *SEO marketing* can be evaluated by marketing efforts in driving website traffic, improving visibility in search engine results pages, creating effective content, and building a strong backlink profile.

- Traffic and Visibility Metrics: This group includes metrics that measure the visibility and traffic generated by SEO efforts. It includes metrics like SEO traffic, organic search traffic for SEO optimization, keyword opportunity, keyword click-through rate, and SEO keyword ranking. These metrics are important for evaluating the effectiveness of SEO efforts in driving website traffic and improving the visibility of the website in search engine results pages (SERPs) (Ginevičius et al., 2013; Ibrahim & Aljarah, 2018; Jamil et al., 2022; Kisiołek et al., 2020).
- Content Metrics: This group includes metrics that measure the performance and effectiveness of -content created for SEO. It includes metrics like pageviews, average time to new content, top viewed posts, and content backlog. These metrics are important for evaluating the effectiveness of content created for SEO in generating traffic, engagement, and user behavior (Niemand et al., 2020; Porto et al., 2017; Rauhut & Rauhut Kompaniets, 2020; Shpak et al., 2020; Tsvetanova, 2018; Yoon et al., 2022).
- Link Building Metrics: This group includes metrics that measure the effectiveness of link building efforts. It includes metrics like domain authority and link building metrics. These metrics are important for evaluating the effectiveness of link building efforts in improving the website's authority and backlink profile, which can have a positive impact on SEO performance (Li & Meng, 2022; Martensen & Mouritsen, 2017, 2016; Milichovský & Šimberová, 2015).

*Social Media* marketing metrics are important for evaluating the effectiveness of social media marketing efforts in creating engagement with the audience, growing the audience, driving traffic to the website, and generating conversions that contribute to the overall business success. Those are:

- Engagement Metrics: This group includes metrics that measure the level of engagement and interactions between the audience and the brand on social media platforms. It includes metrics like engagement, social interactions, social sentiment, and social shares. These metrics are important for evaluating the effectiveness of social media marketing efforts in creating and maintaining engagement with the audience (De Vries, 2019; Fetais et al., 2022; Ibrahim, 2021; Ibrahim & Aljarah, 2018; Shang et al., 2022; Sohaib et al., 2022; Awad et al., 2022).
- Audience Metrics: This group includes metrics that measure the growth and behavior of the audience on social media platforms. It includes metrics like followers' growth, web visitors by channel source,

social visitors' conversion rate, and audience behavior on different social media platforms such as Facebook, Instagram, LinkedIn, Twitter, YouTube, and other social media channels. These metrics are important for evaluating the effectiveness of social media marketing efforts in growing the audience and driving traffic to the website (Malarvizhi et al., 2022; Milichovský & Šimberová, 2015; Moslehpour et al., 2021; Niemand et al., 2020; Wagdi et al., 2022; Yang et al., 2022).

 Conversion Metrics: This group includes metrics that measure the effectiveness of social media marketing efforts in generating conversions and driving business growth. It includes metrics like traffic conversions and conversion rate. These metrics are important for evaluating the effectiveness of social media marketing efforts in generating leads, sales, and other desired actions that contribute to the overall business success (Aggarwal & Mittal, 2022; Awad et al., 2022; Camilleri, 2017; Ibrahim, 2021; Jamil et al., 2022; Khan et al., 2019; Park & Namkung, 2022; Ruangkanjanases et al., 2022).

*Email marketing* metrics used to evaluate the effectiveness of email marketing campaigns in engaging subscribers, driving traffic to the website, and generating conversions that contribute to the overall business success. By tracking metrics such as open rates, click-through rates, conversion rates, subscriber growth rates, and website traffic, marketers can identify areas where their email campaigns are succeeding and where they need improvement (Ginevičius et al., 2013; Hacioglu and Gök, 2013; Khan et al., 2019; Li & Meng, 2022; Lorente Páramo et al., 2021; Melović et al., 2021; Milichovský & Šimberová, 2015; Niemand et al., 2020; Palamarchuk, 2021; Sohaib et al., 2022; Yousefian et al., 2021).

*Print and outdoor* metrics allow marketers to measure the exposure and reach of their campaigns through various media channels, such as newspapers, magazines, billboards, and posters. The metrics provide an understanding of how many people are potentially seeing the ads and how many unique points of contact the campaigns are generating (Hacioglu & Gök, 2013; Martensen & Mouritsen, 2017; Melović et al., 2021; Milichovský & Šimberová, 2015; Niemand et al., 2020; Özturan & Grinstein, 2022; Palamarchuk, 2021; Rauhut & Rauhut Kompaniets, 2020; Sohaib et al., 2022; Tanasiichuk et al., 2022; Yousefian et al., 2021).

*Content marketing* metrics is that they help marketers understand how audiences engage with their content and how it impacts their business goals, how content is performing, from engagement on social media to conversions on the website (Camilleri, 2017; Andrews et al., 2014; Hacioglu & Gök, 2013; Ibrahim, 2021; Ibrahim & Aljarah, 2018; Jamil et al., 2022; Koob, 2021; Lorente Páramo et al., 2021; Milichovský & Šimberová, 2015; Niemand et al., 2020; Özturan & Grinstein, 2022; Palamarchuk, 2021; Sohaib et al., 2022; Tanasiichuk et al., 2022; Xu et al., 2014; Yoon et al., 2022).

*Mobile marketing* metrics is that they provide insight into how users engage with mobile apps and how to optimize mobile app performance, such as evaluating the revenue potential of a mobile app and for making strategic decisions about pricing and monetization; as well measure the cost of acquiring new users and loyal users, respectively; lastly, indicating the level of engagement and satisfaction of users; and finaly provides insights into user behavior, such as how long users retain the app and whether there are any issues with the user experience that may be driving users to uninstall the app (Ginevičius et al., 2013; Hofacker et al., 2016; Jamil et al., 2022; Khan et al., 2019; Li & Meng, 2022; Martensen & Mouritsen, 2016; Milichovský & Šimberová, 2015; Niemand et al., 2020; Pham, 2022; Sohaib et al., 2022; Yoon et al., 2022).

The *e-commerce* metrics grouped into several major categories:

- Sales metrics: metrics that measure the performance of e-commerce sales, such as conversion rate, average order value, gross margin, revenue on advertising, cost per acquisition, and customer lifetime value (Jamil et al., 2022; Khan et al., 2019; Martensen & Mouritsen, 2016; Milichovský & Šimberová, 2015.
- Engagement metrics: metrics that measure the level of customer engagement with the e-commerce site, such as bounce rate, customer engagement, site speed, and social media engagement (Moslehpour et al., 2021; Pham, 2022; Porto et al., 2017; Sohaib et al., 2022).
- Customer feedback metrics: metrics that measure customer feedback, such as customer product reviews, customer service calls, chat, and email, and customer survey results and feedback (Chun et al.,

2020; Fürst et al., 2023; Ginevičius et al., 2013; Hacioglu & Gök, 2013; Szymański, 2021; Xu et al., 2014).

*Broadcast and TV* metrics can be grouped into two main categories – viewership metrics and cost and performance metrics. First group provide insights into the audience reached, while second group, cost and performance metrics measure the success of the TV ad campaign. By analyzing these metrics, marketers can optimize their TV advertising strategy to increase reach and impact, while reducing costs (Hacioglu & Gök, 2013; Malarvizhi et al., 2022; Martensen & Mouritsen, 2017; Melović et al., 2021; Milichovský & Šimberová, 2015; Niemand et al., 2020; Palamarchuk, 2021; Pham, 2022; Rauhut & Rauhut Kompaniets, 2020; Tanasiichuk et al., 2022; Xu et al., 2014).

*Video and visual* marketing metrics are focused on measuring the performance and effectiveness of video and visual content in achieving marketing goals, such as attracting, engaging, nurturing, closing, and delighting customers (Khan et al., 2019; Malarvizhi et al., 2022; Martensen & Mouritsen, 2016; Melović et al., 2021; Milichovský & Šimberová, 2015; Niemand et al., 2020; Özturan & Grinstein, 2022; Rusnak, 2021; Sundermann & Munnukka, 2022; Tanasiichuk et al., 2022).

The overview of major metrics groups defined for marketing activities effectiveness evaluation is provided in Table 3. The metrics have been grouped by their respective marketing activities, such as digital marketing, social engine marketing, social media marketing, email marketing, content marketing, mobile marketing, e-commerce, broadcast and television, outdoor and print, video and visual marketing activities.

	Digital Marketing Metrics	Social Engine Optimisation (SEO) Marketing Metrics Group	Social Media Marketing Metrics Categories	Email Marketing Metrics Categories	Content Marketing Metrics Categories
Marketing Activities Group/ Marketing Effectiveness Metrics Group	Web traffic and engagement (Web traffic sources Page views Returning visitors Click-through rate Bounce rate Sessions by device type Unique visitors, etc.)	Keyword optimisation (Keyword opportunity SEO keyword ranking Keyword click- through rate, etc.)	Engagement metrics (Social interactions Social shares Social sentiment, etc.)	Delivery metrics (Email delivery rate Bounce rate Spam complaint rate, etc.)	Engagement Metrics (Pageviews Time on site/session duration Pages per session Bounce rate Scroll depth Comments/feedback, etc.)
	Conversion and Lead generation (Leads Cost per lead Conversion rate Lead conversion rate Newsletter signup conversion rate Website traffic lead ratio, etc.)	Website traffic, visibility and engagement (SEO traffic Pageviews Top viewed posts Landing page performance optimisation Organic search traffic for SEO optimisation, etc.)	Audience metrics (Followers' growth, etc.)	Open metrics (Open rate Unique open rate, etc.)	Conversion Metrics (Conversion rate Click-through rate (CTR) Sales revenue Lead generation Cost per acquisition (CPA), etc.)

Table 4. Marketing effectiveness evaluation metrics groups summary by activities (created by authors)

Continue	of	Table	4
----------	----	-------	---

					-
	Digital Marketing Metrics	Social Engine Optimisation (SEO) Marketing Metrics Group	Social Media Marketing Metrics Categories	Email Marketing Metrics Categories	Content Marketing Metrics Categories
	Customer acquisition and retention (Customer acquisition cost Customers lifetime value First visit metric Dormancy rate Customers attrition Customer lifetime value, etc.)	Content marketing (Content backlog Average time to new content, etc.)	Traffic and conversion metrics (Web visitors by channel source Social visitors' conversion rate Traffic conversions, etc.)	Click metrics (Click-through rate (CTR) Unique click rate, etc.)	Social Engagement Metrics (Social media engagement Likes, views, shares, retweets Social referral traffic Social conversion rate Social media reach Brand mentions, etc.)
	Financial Sales and revenue (Goal completion rate Return on marketing investment (ROMI) Incremental sales Purchase funnel Online conversions metric Cost per action Response rate, etc.)	Link building (Link building metrics Domain authority, etc.)	Social media channel- specific metrics (Facebook metrics Instagram metrics LinkedIn metrics Twitter metrics YouTube metrics Other Social Media channels metrics, etc.)	Conversion metrics (Conversion rate Revenue per email Return on investment (ROI), etc.)	Consumption Metrics (Pages visited Session length Video views Whitepaper downloads Webinar registrations Newsletter subscriptions, etc.)
	Content marketing (Brand awareness metric Content downloads Referral traffic New leads generated, etc.)			Engagement metrics (Forward rate Sharing rate Reply rate, etc.) List growth (New subscribers List growth rate Unsubscribe rate, etc.)	
Authors for Marketing Activities Group/ Marketing Effectiveness Metrics Group	Castaneda et al., 2020; Gao et al., 2022; Ginevičius et al., 2013; Hagen et al., 2022; Malarvizhi et al., 2022; Melovic et al., 2021; Milichovsky and Simberova, 2015; Niemand et al., 2020; Oberg, 2020; Sundermann and Munnukka, 2022; Tanasiichuk et al. 2022; Taylor et al., 2020; Tongdhamachart and Niyomsilpa, 2022; Ziolkowska, 2021	Ginevicius et al., 2013; Ibrahim and Aljarah, 2018; Jamil et al., 2022; Kisiolek et al., 2020; Li and Meng, 2022; Martensen and Mouritsen, 2017; Martensen and Mouritsen, 2016; Milichovsky and Simberova, 2015; Niemand et al., 2020; Porto et al., 2017; Rauhut and Kompaniets, 2020; Shpak et al., 2020; Tsvetanova, 2018; Yoon et al., 2022	Aggarwal and Mittal, 2022; Awad et al., 2022; Camilleri, 2017; De Vries, 2019; Fetais et al, 2022; Ibrahim, 2021; Ibrahim and Aljarah, 2018; Ibrahim et al., 2021; Jamil et al., 2022; Khan et al. 2019; Malarvizhi et al., 2022; Milichovsky and Simberova, 2015; Moslehpour et al., 2022; Niemand et al., 2020; Park and Namkung, 2022; Ruangkanjanases et al., 2022; Shang et al., 2022; Wagdi et al., 2022; Yang et al., 2022;	Ginevicius et al., 2013; Hacioglu and Gok, 2013; Khan et al., 2019; Li and Meng, 2022; Lorente-Paramo et al., 2021; Melovic et al., 2021; Milichovsky and Simberova, 2015; Niemand et al., 2020; Palamarchuk, 2021; Sohaib et al., 2022; Yousefian et al., 2021	Camilleri, 2017; Andrews et al., 2014; Hacioglu and Gok, 2013; Ibrahim et al., 2021; Ibrahim and Aljarah, 2018; Jamil et al., 2022; Koob, 2021; Lorente-Paramo et al., 2021; Milichovsky and Simberova, 2015; Niemand et al., 2020; Ozturan and Grinstein, 2022; Palamarchuk, 2021; Sohaib et al., 2022; Tanasiichuk et al., 2022; Xu et al., 2014; Yoon et al., 2022

Continue of Table 4

	Digital Marketing Metrics	Social Engine Optimisation (SEO) Marketing Metrics Group	Social Media Marketing Metrics Categories	Email Marketing Metrics Categories	Content Marketing Metrics Categories
Marketing Activities Group/ Marketing Effectiveness Metrics Group	Mobile Marketing Metrics Categories	E-commerce Metrics Categories	Broadcast/TV Metrics Categories	Outdoor Advertising Metrics Categories	Video/Visual Marketing Metrics Categories
	User Acquisition Metrics (Cost per Install (CPI) Cost per Loyal User (CPL) Conversion Rate Click-Through Rate (CTR) Impressions Install Rate Uninstall Rate, etc.)	Sales Metrics (Conversion Rate Gross Margin Average Order Value Revenue per Visitor Return on Ad Spend (ROAS), etc.)	Audience Metrics (Reach (hour/day/ week/viewers) Network (TV channel) TV Show Duration Geographics (location) Demographics (age, gender, household) Audience Engagement Ratings, etc.)	Exposure Metrics (Impressions Reach Frequency Visibility Location Traffic count Audience demographics, etc.)	Metrics by Marketing Goals (Attract: Impressions, Views, Unique Views, Reach Engage: Play Rate, Video Engagement, Average Watch Time Nurture: Completion Rate, Re-watches, Social Shares Close: Call-to-Action Click-Through Rate (CTR), Conversions Delight: Repeat Viewers, Positive Comments, Social Shares, etc.)
	User Acquisition Metrics (Average Revenue per User (ARPU) Session Length Retention Rate Daily Active Users (DAU) Monthly Active Users (MAU) Time Spent per Session Screen Views Bounce Rate, etc.)	Customer Acquisition Metrics (Cost per Acquisition (CPA) Valid Email Collection Rate Traffic Volume, etc.)	Advertising Metrics (Cost per Impression (CPI) Cost per Thousand Impressions (CPM) Cost per Rating Point (CPRP) Cost per Engagement (CPE) Ad Spend Return on Investment (ROI), etc.)	Tracking Metrics (Call-to-Action Response Rate Coupon Redemption URL Click- through Rate Tracking Phone Numbers QR Code Scans Search Traffic Brand Awareness Conversion Rates Return on Investment (ROI), etc.)	Metrics by Channels (YouTube: Views, Watch Time, Subscribers, Engagement Facebook: Video Views, Engagement, Shares, Comments Instagram: Views, Likes, Comments, Shares, Saves TikTok: Views, Likes, Shares, Comments, Followers LinkedIn: Views, Engagement, Shares, Comments Twitter: Views, Retweets, Likes, Engagement, etc.)
	User Behavior Metrics (App Open Rate App Usage Frequency Screen Flow Analysis In-App Purchases Funnel Conversion Rate User Lifetime Value (LTV) Churn Rate User Feedback and Ratings, etc.)	Customer Engagement Metrics (Bounce Rate Time on Site Site Speed Customer Survey Results Customer Product Reviews Social Media Engagement Customer Service Metrics Average Ticket Resolution Time, etc.)	Program/Content Metrics (Program Viewership Content Engagement Social Media Mentions, etc.)		Viewer Behavior Metrics (Video Completion Rate Average Watch Time Re-watches Engagement Rate (likes, shares, comments) View-through Rate Bounce Rate, etc.)

Enf of Table 4

		0.110.1			
	Digital Marketing Metrics	Social Engine Optimisation (SEO) Marketing Metrics Group	Social Media Marketing Metrics Categories	Email Marketing Metrics Categories	Content Marketing Metrics Categories
	Performance Metrics (App Load Time Crash Rate Error Rate Network Latency Battery Consumption, etc.)	Retention Metrics (Cart Abandonment Rate Checkout Abandonment Rate Customer Lifetime Value (LTV), etc.)	Network/Channel Metrics (Network/ Channel Ratings Channel Share Advertiser Share Market Share, etc.)		Click-Through Rate Metrics (Video Click- Through Rate (CTR) Conversion Rate, etc.)
		Performance Metrics (Device Type Return Rate Fulfillment Time Inventory Accuracy, etc.)	Technical Metrics (Equipment Availability Network Uptime Broadcast Quality Ad Placement Quality, etc.)		Video ROI Metrics (Leads Generated Audience Reach Views Conversions Revenue Generated, etc.)
Authors for Marketing Activities Group/ Marketing Effectiveness Metrics Group	Ginevicius et al., 2013; Hofacker et al., 2016; Jamil et al., 2022; Khan et al., 2019; Li and Meng, 2022; Martensen and Mouritsen, 2016; Milichovsky and Simberova, 2015; Niemand et al., 2020; Pham, 2022; Sohaib et al., 2022; Yoon et al., 2022	Chun et al., 2020; Furst et al., 2023; Ginevicius et al., 2013; Hacioglu and Gok, 2013; Jamil et al., 2022; Khan et al., 2019; Martensen and Mouritsen, 2016; Milichovsky and Simberova, 2015; Moslehpour et al., 2022; Pham, 2022; Porto et al., 2017; Sohaib et al., 2021; Xu et al., 2014	Hacioglu and Gok, 2013; Malarvizhi et al., 2022; Martensen and Mouritsen, 2017; Melovic et al., 2021; Milichovsky and Simberova, 2015; Niemand et al., 2020; Palamarchuk, 2021; Pham, 2022; Rauhut and Kompaniets, 2020; Tanasiichuk et al., 2022; Xu et al., 2014	Ozturan and Grinstein, 2022; Palamarchuk, 2021; Rauhut and Kompaniets, 2020; Sohaib et al., 2022; Tanasiichuk et al., 2022; Yousefian et al., 2021	Khan et al., 2019; Malarvizhi et al., 2022; Martensen and Mouritsen, 2016; Melovic et al., 2021; Milichovsky and Simberova, 2015; Niemand et al., 2020; Ozturan and Grinstein, 2022; Rusnak, 2021; Sundermann and Munnukka, 2022; Tanasiichuk et al., 2022

This summary is important and valuable as provides a comprehensive overview of various marketing effectiveness evaluation metrics groups, thereby contributing to the existing area of the research. The summary offers a useful resource for organisations seeking evaluate the impact of their marketing activities. Furthermore, the overview of marketing effectiveness evaluation metrics collection emphasises the importance of selecting appropriate metrics for different marketing activities to ensure accurate evaluation of marketing impact. Overall, the result of this study provides a valuable contribution to the literature on marketing effectiveness evaluation metrics and can help organisations optimise their strategies for maximum impact.

## Conclusions

This research provides a comprehensive review of the importance of evaluating marketing activities' effectiveness. It proposes a classification framework for selecting appropriate metrics for evaluating the effectiveness of marketing activities in the current business environment. This study highlights the significance of regularly assessing the success of marketing efforts using appropriate metrics, which helps to enhance future marketing activities and improve the return on investment.

Through a detailed analysis of different types of marketing activities, including Digital Marketing, Search Engine (SEO) Marketing, Social Media Marketing, Email Marketing, Print and Outdoor, Content Marketing, Mobile Marketing, E-commerce, Broadcast and TV, Video and Visual Marketing, this study identifies the main research problem of selecting appropriate metrics for evaluating marketing activities' effectiveness.

To address this problem, a range of metrics groups have been proposed and discussed in academic literature, including market share, financial, customer, performance, risk, sales and distribution, pricing strategy, promotion and advertising, control related metrics. These metrics groups have been aligned with specific marketing activities to facilitate the selection of the most appropriate metrics for evaluating the effectiveness of a particular marketing activity. The contribution of this research to the academic literature is in establishment of an evaluation foundation for the marketing effectiveness evaluation system. The proposed classification framework provides a useful tool for marketers and business managers to select the right metrics for accurate evaluation, ultimately leading to improved decision-making and enhanced marketing effectiveness.

The main limitation of this research consists of its limited study sources. Therefore, further research should use of the knowledge not only of the internal environment, but also the external and international environment to ascertain the influence of the corporate performance measurement system in literature and practical cases.

#### References

- Aggarwal, R., & Mittal, S. (2022). Impact of social media marketing activities on purchase intentions via customer equity drivers: An empirical case study on smartphone brands. *International Journal of Online Marketing (IJOM)*, 12(1), 1–19. https://doi.org/10.4018/IJOM.299402
- Andrews, M., Luo, X., Fang, Z., & Aspara, J. (2014). Cause marketing effectiveness and the moderating role of price discounts. *Journal of Marketing*, 78(6), 120–142. https://doi.org/10.1509/jm.14.0003
- Awad, A. S., Ertugan, A., & Hyusein, A. (2022). Mode of collaboration between the pharmaceutical firms and pharmacists: An empirical investigation of social media marketing activities. *Sustainability*, 14(20), 13624. https://doi.org/10.3390/su142013624
- Camilleri, M. A. (2017). Utilising content marketing metrics and social networks for academic visibility: Content marketing for academic impact. In *Digital tools for academic branding and self-promotion* (pp. 109–126). IGI Global. https://doi.org/10.4018/978-1-5225-0917-2.ch008
- Castañeda, J. A., Frías-Jamilena, D. M., Rodríguez-Molina, M. A., & Jones, A. (2020). Online marketing effectiveness – the influence of information load and digital literacy, a cross-country comparison. *Electronic Markets*, 30, 759– 773. https://doi.org/10.1007/s12525-019-00372-9
- Chun, T. Y., Lee, D. K., & Park, N. H. (2020). The effect of marketing activities on the brand recognition, brand familiarity, and purchase intention on the SNS of franchise companies. *The Journal of Asian Finance, Economics and Business*, 7(11), 955–966. https://doi.org/10.13106/jafeb.2020.vol7.no11.955
- De Vries, E. L. E. (2019). When more likes is not better: The consequences of high and low likes-to-followers ratios for perceived account credibility and social media marketing effectiveness. *Marketing Letters*, 30, 275–291. https://doi.org/10.1007/s11002-019-09496-6
- Fetais, A. H., Algharabat, R. S., Aljafari, A., & Rana, N. P. (2022). Do social media marketing activities improve brand loyalty? An empirical study on luxury fashion brands. *Information Systems Frontiers*, 25, 795–817.

https://doi.org/10.1007/s10796-022-10264-7

Fürst, A., Gabrielsson, M., Gabrielsson, P., & Prigge, J. K. (2023). The role of marketing in new ventures: How marketing activities should be organized in firms' infancy. *Journal* of the Academy of Marketing Science, 1–24. https://doi.org/10.1007/s11747-022-00920-4

- Gao, X., Guan, Y., Sun, D., Liu, L., Yang, J., Wang, Z., Guo, Z., Wang, Y., & Gong, G. (2022). An ecological, power lean, comprehensive marketing evaluation system based on DE-MATEL–CRITIC and VIKOR: A case study of power users in Northeast China. *Energies*, 15(11), 3986. https://doi.org/10.3390/en15113986
- Ginevičius, R., Podvezko, V., & Ginevičius, A. (2013). Quantitative evaluation of enterprise marketing activities. *Journal of Business Economics and Management*, 14(1), 200–212. https://doi.org/10.3846/16111699.2012.731143
- Hacioglu, G., & Gök, O. (2013). Marketing performance measurement: Marketing metrics in Turkish firms. *Journal of Business Economics and Management*, 14(1), S413–S432. https://doi.org/10.3846/16111699.2012.729156
- Hagen, D., Risselada, A., Spierings, B., Weltevreden, J. W. J., & Atzema, O. (2022). Digital marketing activities by Dutch place management partnerships: A resource-based view. *Cities*, 123, 103548. https://doi.org/10.1016/j.cities.2021.103548
- Hofacker, C. F., De Ruyter, K., Lurie, N. H., Manchanda, P., & Donaldson, J. (2016). Gamification and mobile marketing effectiveness. *Journal of Interactive Marketing*, 34(1), 25–36. https://doi.org/10.1016/j.intmar.2016.03.001
- Ibrahim, B. (2021). The nexus between social media marketing activities and brand loyalty in hotel facebook pages: A multi-group analysis of hotel ratings. *Tourism: An International Interdisciplinary Journal*, 69(2), 228–245. https://doi.org/10.37741/t.69.2.5
- Ibrahim, B., & Aljarah, A. (2018). Dataset of relationships among social media marketing activities, brand loyalty, revisit intention. Evidence from the hospitality industry in Northern Cyprus. *Data in Brief*, *21*, 1823–1828. https://doi.org/10.1016/j.dib.2018.11.024
- Jamil, K., Dunnan, L., Gul, R. F., Shehzad, M. U., Gillani, S. H. M., & Awan, F. H. (2022). Role of social media marketing activities in influencing customer intentions: A perspective of a new emerging era. *Frontiers in Psychology*, 12, 6464. https://doi.org/10.3389/fpsyg.2021.808525
- Karlíček, M., Chytková, Z., Tyll, L., & Mohelská, H. (2014). Barriers of marketing effectiveness and efficiency within companies: A qualitative study. *Economics and Management*, *17*(4). https://doi.org/10.15240/tul/001/2014-4-009
- Khan, Z., Yang, Y., Shafi, M., & Yang, R. (2019). Role of social media marketing activities (SMMAs) in apparel brands customer response: A moderated mediation analysis. *Sustainability*, 11(19), 5167. https://doi.org/10.3390/su11195167
- Khomenko, L., Rosokhata, A., & Jasnikowski, A. (2021). Analysis of territories marketing activities among small and medium business: A bibliometric analysis. *Marketing and Management of Innovations*, 184–195.

https://doi.org/10.21272/mmi.2021.4-14

- Kisiołek, A., Karyy, O., & Halkiv, L. (2020). Comparative analysis of the practice of internet use in the marketing activities of higher education institutions in Poland and Ukraine. *Comparative Economic Research. Central and Eastern Europe*, 23(2), 87–102. https://doi.org/10.18778/1508-2008.23.14
- Koob, C. (2021). Determinants of content marketing effectiveness: Conceptual framework and empirical findings from a managerial perspective. *PloS One*, *16*(4), e0249457. https://doi.org/10.1371/journal.pone.0249457
- Korneyev, M., Berezhniuk, I., Dzhyndzhoian, V., Kubakh, T., & Horb, K. (2022). Business marketing activities in Ukraine during wartime. *Business Perspectives*, 18(3), 48–58. https://doi.org/10.21511/im.18(3).2022.05

- Li, X., & Meng, T. (2022). Enterprise precision marketing effectiveness model based on data mining technology. *Mobile Information Systems*, 2022. https://doi.org/10.1155/2022/2020038
- Malarvizhi, C. A., Al Mamun, A., Jayashree, S., Naznen, F., & Abir, T. (2022). Modelling the significance of social media marketing activities, brand equity and loyalty to predict consumers' willingness to pay premium price for portable tech gadgets. *Heliyon*, 8(8), e10145.

https://doi.org/10.1016/j.heliyon.2022.e10145

- Martensen, A., & Mouritsen, J. (2017). Prioritising marketing activities in different types of marketing functions. *Total Quality Management & Business Excellence*, 28(11–12), 1264–1284. https://doi.org/10.1080/14783363.2015.1135726
- Martensen, A., & Mouritsen, J. (2016). Using the power of Word-of-Mouth to leverage the effect of marketing activities on consumer responses. *Total Quality Management & Business Excellence*, 27(7–8), 927–943.

https://doi.org/10.1080/14783363.2016.1187996

- Melović, B., Dabić, M., Vukčević, M., Ćirović, D., & Backović, T. (2021). Strategic business decision making: The use and relevance of marketing metrics and knowledge management. *Journal of Knowledge Management*, 25(11), 175–202. https://doi.org/10.1108/JKM-10-2020-0764
- Milichovský, F., & Šimberová, I. (2015). Marketing effectiveness: Metrics for effective strategic marketing. *Engineering Economics*, 26(2), 211–219.

https://doi.org/10.5755/j01.ee.26.2.3826

- Moslehpour, M., Ismail, T., Purba, B., & Wong, W. K. (2021). What makes GO-JEK go in Indonesia? The influences of social media marketing activities on purchase intention. *Journal of Theoretical and Applied Electronic Commerce Research*, *17*(1), 89–103. https://doi.org/10.3390/jtaer17010005
- Niemand, T., Kraus, S., Mather, S., & Cuenca-Ballester, A. C. (2020). Multilevel marketing: Optimizing marketing effectiveness for high-involvement goods in the automotive industry. *International Entrepreneurship and Management Journal*, 16, 1367–1392.

https://doi.org/10.1007/s11365-020-00669-8

Oberg, C. (2020). Open marketing: Conceptualizing external parties' strategic marketing activities. *Technology Innovation Management Review*, 10(8), 14–26.

https://doi.org/10.22215/timreview/1378

- Özturan, P., & Grinstein, A. (2022). Can the marketing department benefit from socially responsible marketing activities? The role of legitimacy and customers' interest in social responsibility. *European Journal of Marketing*, 56(2), 400–441. https://doi.org/10.1108/EJM-09-2020-0670
- Palamarchuk, A. G. (2021). Development of a set of marketing activities in the construction of an innovative energy efficient cluster. *TEM Journal*, 10(1), 343–350. https://doi.org/10.18421/TEM101-43
- Páramo, Á. J. L., García, Á. H., & Peláez, J. C. (2021). Modelling e-mail marketing effectiveness – An approach based on the theory of hierarchy-of-effects. *Cuadernos de Gestión*, 21(1). https://doi.org/10.5295/cdg.191094ah
- Park, C. I., & Namkung, Y. (2022). The effects of instagram marketing activities on customer-based brand equity in the coffee industry. *Sustainability*, 14(3), 1657. https://doi.org/10.3390/su14031657

- Pham, C. H. (2022). Factors influencing marketing activities of consumer goods retailers in the context of the 4.0 industrial revolution: Evidence from Vietnam. *Independent Journal of Management & Production*, 13(4), s381–s392. https://doi.org/10.14807/ijmp.v13i4.1894
- Porto, R. B., Costa, R. D. R., & Watanabe, E. A. D. M. (2017). The multilevel effect of marketing activities on sales, revenue and profitability in a micro-enterprise. *Revista Brasileira de Gestão de Negócios*, 19, 432–452. https://doi.org/10.7819/rbgn.v19i65.2911
- Rauhut, D., & Rauhut Kompaniets, O. (2020). How to measure the impact of place marketing activities: A methodological discussion. *Geografisk Tidsskrift – Danish Journal of Geography*, 120(1), 67–78.

https://doi.org/10.1080/00167223.2020.1767669

- Ruangkanjanases, A., Sivarak, O., Wibowo, A., & Chen, S. C. (2022). Creating behavioral engagement among higher education's prospective students through social media marketing activities: The role of brand equity as mediator. *Frontiers in Psychology*, 13. https://doi.org/10.3389/fpsyg.2022.1004573
- Rusnak, M. (2021). Applicability of eye trackers in marketing activities related to historical monuments. Comparison of experts' predictions and visual reactions of non-professionals. *Journal of Cultural Heritage*, 49, 152–163. https://doi.org/10.1016/j.culher.2021.02.004
- Shang, Y., Rehman, H., Mehmood, K., Xu, A., Iftikhar, Y., Wang, Y., & Sharma, R. (2022). The nexuses between social media marketing activities and consumers' engagement behaviour: A two-wave time-lagged study. *Frontiers in Psychol*ogy, 13. https://doi.org/10.3389/fpsyg.2022.811282
- Shpak, N., Kuzmin, O., Dvulit, Z., Onysenko, T., & Sroka, W. (2020). Digitalization of the marketing activities of enterprises: Case study. *Information*, 11(2), 109. https://doi.org/10.3390/info11020109
- Sohaib, M., Safeer, A. A., & Majeed, A. (2022). Role of social media marketing activities in China's e-commerce industry: A stimulus organism response theory context. *Frontiers in Psychology*, 13. https://doi.org/10.3389/fpsyg.2022.941058
- Sundermann, G., & Munnukka, J. (2022). Hope You're not totally commercial! Toward a better understanding of advertising recognition's impact on influencer marketing effectiveness. *Journal of Interactive Marketing*, 57(2), 237–254. https://doi.org/10.1177/10949968221087256
- Szymański, G. (2021). Marketing activities of local food producers in e-commerce. Sustainability, 13(16), 9406. https://doi.org/10.3390/su13169406
- Tanasiichuk, A., Kovalchuk, S., Nianko, V., Boiko, R., Drazhnitsya, S., & Holovchuk, Y. (2022). Marketing activities of extractive industry enterprises in Ukraine in overcoming the consequences of the Corona crisis. *European Journal of Sustainable Development*, *11*(1), 147–147. https://doi.org/10.14207/ejsd.2022.v11n1p147
- Taylor, M., Reilly, D., & Wren, C. (2020). Internet of things support for marketing activities. *Journal of Strategic Marketing*, 28(2), 149–160. https://doi.org/10.1080/0965254X.2018.1493523
- Tongdhamachart, N., & Niyomsilpa, S. (2022). Mediating effect of digital marketing capability on marketing effectiveness of community enterprises in Nakhon Pathom Province, Thailand. Jurnal Komunikasi: Malaysian Journal of Communication, 38(1), 201–220.

https://doi.org/10.17576/JKMJC-2022-3801-11

- Tsvetanova, E. (2018). Destination marketing activities for sustainable urban development (following the example of the Town of Pleven). *Journal of Thermal Engineering*, 4(4), 2117–2126. https://doi.org/10.18186/journal-of-thermal-engineering.433673
- Wagdi, O., Afify, A. S., & Habib, A. F. (2022). The impact of social media marketing activities on green consumption intention: Evidence from emerging countries. *Entrepreneurship and Sustainability Issues*, 10(1). https://doi.org/10.9770/jesi.2022.10.1(8)
- Xu, D., Meng, C., Zhang, Q., Bhardwaj, P., & Son, Y. J. (2014). A hybrid simulation-based duopoly game framework for analysis of supply chain and marketing activities. In L. Benyoucef, J. C. Hennet, & M. Tiwari (Eds.). Applications of multi-criteria and game theory approaches (pp. 227–261). Springer. https://doi.org/10.1007/978-1-4471-5295-8\_11
- Yang, Q., Hayat, N., Al Mamun, A., Makhbul, Z. K. M., & Zainol, N. R. (2022). Sustainable customer retention through

social media marketing activities using hybrid SEM-neural network approach. *Plos One*, *17*(3), e0264899. https://doi.org/10.1371/journal.pone.0264899

- Yoon, Y., Deng, R., & Joo, J. (2022). The effect of marketing activities on web search volume: An empirical analysis of Chinese film industry data. *Applied Sciences*, 12(4), 2143. https://doi.org/10.3390/app12042143
- Yousefian, N., Devy, M. S., Geetha, K., & Dittrich, C. (2021). Lockdown farmers markets in Bengaluru: Direct marketing activities and potential for rural-urban linkages in the food system. *Journal of Agriculture, Food Systems, and Community Development*, 10(2), 105–121. https://doi.org/10.5304/jafscd.2021.102.034
- Ziółkowska, M. J. (2021). Digital transformation and marketing activities in small and medium-sized enterprises. *Sustainability*, *13*(5), 2512. https://doi.org/10.3390/su13052512